



FLUID-ASSISTED HDD RIGS & ROCK DRILLING HDD RIGS





# THE NEW DIMENSION OF DRILLING

#### THE NEW GRUNDODRILL GENERATION

Horizontal Directional Drilling is a complex process, which places equally diverse demands on machine technology. The intensive examination of these requirements from the user's point of view led to a unique development process in which we questioned every detail and rethought every component. The result is the new GRUNDODRILL generation with a ground-breaking concept, allowing for utmost flexibility and maximum productivity in steerable trenchless pipe installations. Thanks to the trend-setting combination of innovative technology and maximum digitisation, this is easier than you may think - or "simple & easy" as we say.

With the new GRUNDODRILL generation, TRACTO-TECHNIK offers a complete series with six models in the performance classes from 60 to 280 kN, with the integrated concept convincing in every respect.

#### ■ FLEXIBLE MODULAR CONCEPT

The modular design for different machine sizes and a multitude of options allow the user to configure his drilling rig from this kit according to his individual requirements.

#### ■ PRODUCTIVE PEAK PERFORMANCE

The significantly increased rotation power and drilling fluid capacity in combination with the corresponding high drive power leads to a considerable increase in productivity. This allows the drilling rig to be optimally adapted to any geology.

ROCK DRILLING IN ALL PERFORMANCE CLASSES Due to the unique machine concept, the complete series can be used as a Jet Condition System (JCS) with normal rods in conventional soils or as an All Condition System (ACS) with twin-tube rods in complex geologies

#### ■ INTUITIVE OPERATING CONCEPT

The intuitive operating concept, with almost all functions of the drilling rig being controlled via a central touch screen, is consistently tailored to the needs of the operator. This allows ergonomic and fatigue-free working with an increased degree of automation.

#### ■ REMOTE-CONTROLLED DRILLING

The extensive automation of all processes enables remote-controlled drilling with the help of a specially developed, innovative remote control.

#### DIGITAL SOLUTIONS

Intelligent software solutions that centrally link planning, execution, billing, documentation and service allow for individual control and increase of productivity.



# REVOLUTIONARY IN ALL PERFORMANCE CLASSES

#### INNOVATION DOWN TO THE LAST DETAIL

The well thought-out construction of the new GRUNDODRILL generation combines numerous innovative individual solutions into a future-oriented and unique overall concept. All models in the range have the same outstanding features that ensure maximum power for thrust, rotation and drilling fluid is always available.

An intelligent control concept makes sure that the overall power is optimally transferred onto the individual components as required. This makes the new GRUNDODRILL generation the most efficient and productive drilling rig in its class on the market.

#### POWERFUL ROTARY DRIVE

- A variable torque adjustment considerably increases the productivity of the drilling rigs. Torque and rotational speed can be optimally adapted to the respective geology and drilling tools.
- Compared to conventional drilling rigs, the new concept leads to a considerably higher power output over the entire speed range.

#### MAXIMUM DRILLING FLUID OUTPUT

- Depending on the performance class, different pump options are available, each providing the maximum drilling fluid volume at maximum pressure at the same time
- This particularly high drilling fluid performance guarantees fast drilling progress and maximum clearing capacity.

#### EFFECTIVE THRUST

- The Rack & Pinion drive with significantly increased idle stroke speeds ensures shorter cycle times in push mode and when exchanging the rods.
- The infinitely variable thrust and pulling force limitation and an anti-stall-valve guarantee safe, fatigue-free and material-friendly working.

60 kN	90 kN	130 kN	160 kN	200 kN	280 kN
JCS60 ACS60	JCS90 ACS90	JCS130 ACS130	JCS160 ACS160	JCS200 ACS200	JCS280 ACS280



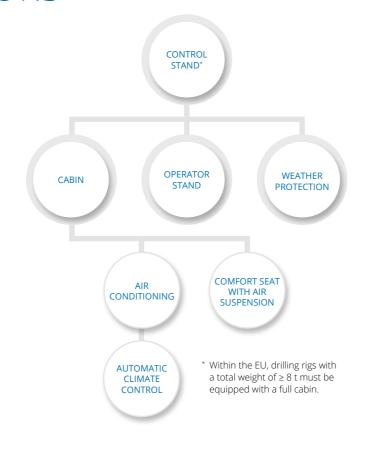
# THE CHOICE IS YOURS

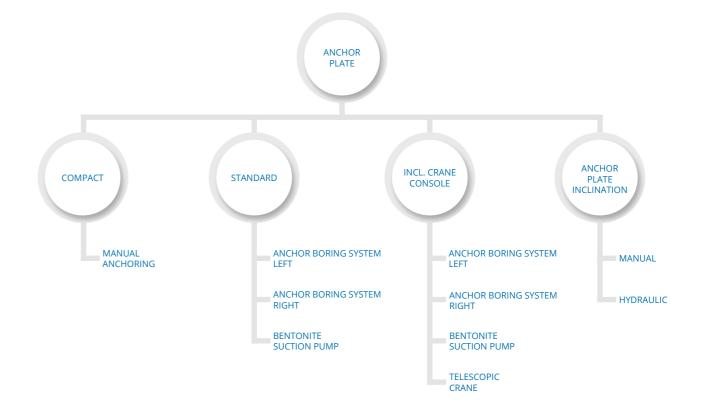
#### A FLEXIBLE MODULAR SYSTEM

Due to the modular construction of the new GRUNDODRILL generation, it is possible to configure each drilling rig individually. A selection of almost forty options allows the user to flexibly equip his drilling rig according to its application range and the desired comfort. That way, you only pay for the features you really need for your tasks.

The illustrations show examples of the options for different control stands and anchoring plates.

In addition, numerous other options are available, such as central lubrication, camera surveillance, high-pressure cleaners or mounting kits for cable-guided drilling. Our sales staff will be happy to advise you on the configuration of your individual drilling rig.







### MOBILE COMMAND CENTRE

The unique and innovative operating concept of the new GRUNDODRILL generation is the result of a thorough, in-depth development process in close cooperation with drill masters and experts in ergonomics and biomechanics. By combining state-of-the-art control technology with intelligent software and a high degree of automation, the operator can concentrate more than ever on his most important activity: drilling.

#### OPERATION "SIMPLE & EASY"

- The entire operating concept is self-explanatory and intuitive comparable to modern smartphones or tablets.
- The automation of all processes and work steps leads to an increase in productivity and to a relief of the operator.
- All central functions of the drilling rig can also be controlled manually as an alternative.

#### **TOTAL OVERVIEW**

An integrated camera concept automatically provides the operator with an optimum overview of all relevant areas of the drilling rig at all times.

This modern and intuitive operating concept makes a central contribution to increasing productivity in the HDD and considerably facilitates the training of new drill masters.

#### COMFORT OPERATOR CABIN - THE PERFECT WORKPLACE

The design and equipment of the comfort operator's cabin have been consistently adapted to the needs of the operator. In combination with the camera concept, large panoramic windows offer an optimum all-round view and eliminate the need to swivel the cabin during operation. This makes it possible to work even in the tightest of spaces. The significantly enlarged cabin, in combination with an optimised cabin suspension and an ergonomic and optionally air-suspended seat, becomes the perfect workplace.

#### **FURTHER FEATURES:**

- Central locking, electronic immobiliser, numerous shelves and charging sockets, bottle cooler, radio with Bluetooth hands-free kit
- Optional: air conditioning or automatic climate control







Camera surveillance with GRUNDODRILL.

### NEW PERSPECTIVES

#### REMOTE CONTROLLED DRILLING

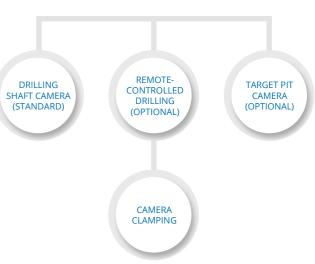
The drilling rigs of the new GRUNDODRILL generation can be operated completely by remote control even in drilling mode. Due to the intelligent operating concept, all functions of the drilling rig can be conveniently controlled and monitored from outside the operator's cabin using a specially designed remote control unit. This particularly hard-wearing device, which is suitable for construction sites, combines the same operating elements that are located in the cabin with an outdoor tablet, which is used as the central operating unit of the machine control system.

- All control elements of the cabin and the remote control are identical in function, form and arrangement. This allows the equipment operator to choose freely and to switch quickly and smoothly between the different operating modes.
- In combination with the new camera concept, full control of the entire drilling rig is always guaranteed, even when operating with the remote control.
- Reduced downtimes on the construction site due to increased flexibility. Short-term personnel bottlenecks – e.g. when mixing fresh drilling fluid – can be bridged by the equipment operator operating the drilling rig and the locating technology simultaneously.

New perspectives for the operator – for example: Monitoring of the drilling fluid backflow or the pipe pulling process in the target pit, optical control when bypassing existing pipes and obstacles etc.

The GRUNDODRILL remote control unit increases safety and flexibility in daily use on the job site and the efficiency when drilling. As simple as possible.

#### OPERATION/HMI





## PERFECT MATCH

#### INTEGRATED LOCATION SOLUTION

The integration of the DCI location display into the control concept of the new GRUNDODRILL generation is a unique feature that sets new standards in the HDD market. By merging drilling equipment and locating technology into a single unit, all relevant data is brought together centrally to further simplify the drilling process.

#### TREND-SETTING PARTNERSHIP

Reliable and precise locating technology is required for the safe and precise control of the drill head. As the manufacturer of the first detection systems to capture the inclination and roll of the drill head, Digital Control has been setting the standards in this field worldwide for decades. This continuous innovative strength makes DCI the perfect partner for developing the sophisticated location feature.

The result of the cooperation is as ingenious in its conception as it is easy to use. A hardware module developed by DCI (AIM – Aurora Interface Module) and an interface jointly developed by DCI and TRACTO-TECHNIK are fully compatible with all locating systems of the current DCI F series.

- One central screen for machine data and location information – even with remote drilling.
- Compatible with DCI locating systems F1, F2, F5 and Falcon F1, Falcon F2, Falcon F5.
- The integration of all DCI settings and the adaptation of the look & feel to the TRACTO-TECHNIK environment simplifies the introduction and training of new operators.
- Contributes decisively to the fast and more sustainable training of new specialists – drill masters and locating technicians can follow the drill head together.







# FAST LOADERS WITH GROWTH POTENTIAL

The new GRUNDODRILL generation's rod magazine combines a large magazine capacity with an innovative and flexible reloading concept. This clever solution guarantees very short cycle times when changing drill rods and minimum effort when reloading or removing drill rods for particularly long bores.

#### INTELLIGENT STOCK KEEPING

The magazine concept significantly increases flexibility and productivity when using the drilling rig.

- Operates space-saving, in very tight site conditions the drilling rig is fully operational in the specified transport width
- Optional reloading boxes make reloading additional drill rods a child's play.

- A telescopic crane, also available as an option, ensures self-sufficient, ergonomic and safe handling of the reloading boxes.
- Different reloading options are available:
- Individual drill rods can be fed manually from the side and are then loaded fully automatically into the drill rod box.
- Automated working directly from the reloading box the rods are removed directly from the reloading box and transported to the drilling axis.
- Fully automatic loading or unloading of the rod box from the reloading box.
- Automation allows all reloading options to be used without an operator in the cabin.

#### RELIABLE AND FAST THROUGH ALL GEOLOGIES

A new generation of drill rods, which is precisely matched to the GRUNDODRILL rigs, enables significantly lower bending radii with higher performance and maximum drilling fluid output even over long drilling distances.

- A newly designed polygon plug-in connection for the inner rods of the twin-tube rods ensures reliable torque transmission in the tightest of spaces. This ensures high drilling fluid output and productivity, even when using the twin-tube rods.
- One-piece forged drill rods with ELICON threads and bearing mounted inner rods ensure reliability and long service life.





### SMART LINKING

#### 360° DIGITAL SOLUTIONS

360° stands for integrated digital solutions, which allow you to master your complex tasks more easily and quickly due to intelligent linking. Our cloud-based software solutions for HDD technology centrally link planning, execution, billing, documentation and service. That way you can use the machine technology even more efficiently and profitably – conveniently via PC, smartphone or tablet.

Access via the modular platform is quick and easy, use intuitive. The first modules of this 360° experience are the **Cockpit** and **QuickPlanner3D** for HDD technology and a tailor-made **eShop** for ordering accessories and spare parts.

#### EVERYTHING IN VIEW WITH THE COCKPIT

With the **Cockpit** all relevant performance and consumption data of your GRUNDODRILL rigs are centrally recorded and can be retrieved quickly at any time. Maximum data transparency allows you to individually control and increase the productivity of your drilling equipment.

- Efficient HDD fleet management
- Faster planning, monitoring and coordination of HDD construction sites
- Determination of saving potentials through data comparison
- Value retention of the HDD device due to optimised service

#### TARGET PLANNING WITH THE QUICKPLANNER3D

With the **QuickPlanner3D** you plan the optimal bore path automatically and quickly. The intelligent software is a self-optimizing bore planner that calculates the shortest bore path while reliably taking constraint points and limiting parameters into account.

- Efficient planning and quick feasibility study of a drilling route
- Calculation of the optimal bore path using intelligent algorithms
- Realistic results due to unique three-dimensional calculation and planning

#### **CLICK & BUY IN THE ESHOP**

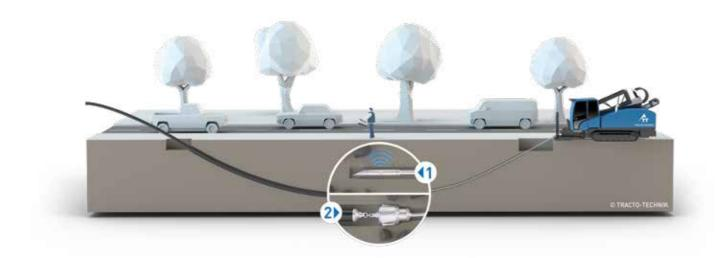
For easy and quick ordering of accessories and spare parts for our NODIG technology we have a tailor-made **eShop**. Intelligent linking makes the ordering process transparent and minimises the risk of incorrect orders. In the integrated branding shop you can order our popular merchandising items with the "mole label" at the same time. Just as fast and transparent.

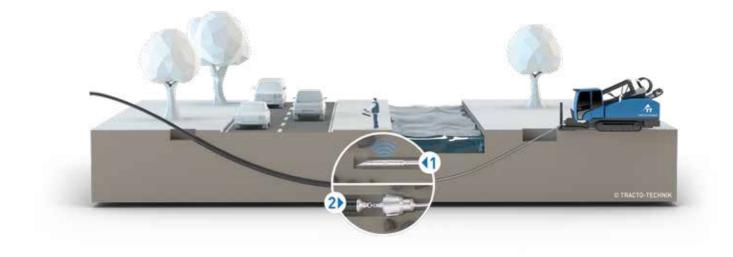
www.TRACTO-TECHNIK.com/Services/360-Digital-Solutions/

## FULL PERFORMANCE

#### ECONOMICAL RIGHT FROM THE FIRST METRE

Like all GRUNDODRILL systems, the new generation is characterised by outstanding quality, long service life and a wide range of applications. Thanks to the flexible concept, the new series works even more productively with any type of application.





#### PILOT BORE\*

#### IMPLEMENTATION OF THE PLANNED DRILLING PROCESS Linear bores: Pushing and rotation of the bore head. Curved bores: Pushing of the aligned drill head (supported by paddle mode if required).

#### **UPSIZING & PIPE PULLING\***

INSTALLATION OF THE PRODUCT/PROTECTION PIPE Reverse pulling of the backreamer with pipe attached, intermediate upsizing may be necessary.

#### UNDERCROSSINGS

The standard applications with the GRUNDODRILL include directional drilling operations beneath roads, railway tracks and buildings.

#### LONGITUDINAL BORES

Not only undercrossings, but also linear drilling operations taking a parallel course to roads, water bodies and buildings are common applications.

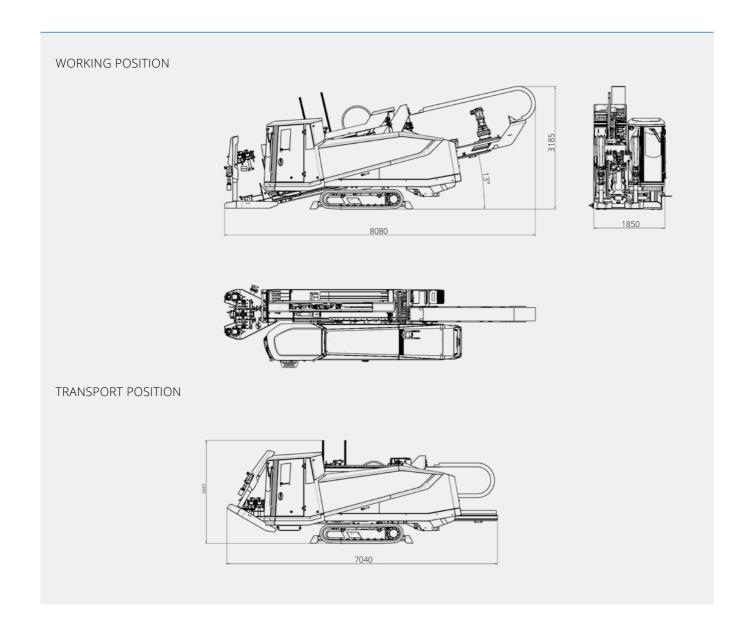
#### ROCK DRILLING

Bores in difficult geological conditions, especially in hard solid rock, can be carried out with the JCS series using a mud motor. For the ACS series with twin-tube rods, bores through rock are standard.

<sup>\*</sup> Depending on soil class and required upsizing diameter special drilling tools are used.



# GRUNDODRILL JCS130



#### FEATURES

#### JCS – JET CONDITION SYSTEM – for drilling in loose rock

- Cummins engine Tier 5, 100 kW
- Variable torque and speed adjustment for maximum rotational performance and maximum productivity at any speed
- Fully automatic drilling operation incl. drill rod exchange and all other secondary activities
- Comfort operator's cabin\*¹ incl. Grammer comfort seat (with air suspension\*¹), central locking, electronic immobiliser, heating, air conditioning\*¹ or automatic climate control\*¹, radio, hands-free equipment, bottle cooler
- Powerful bentonite HD pumps on board full flow at maximum pressure for highest productivity
- Innovative and intuitive operating concept, radio remote control for remote-controlled drilling\*1
- Compatible with all digital solutions by TRACTO-TECHNIK
- Numerous other options available

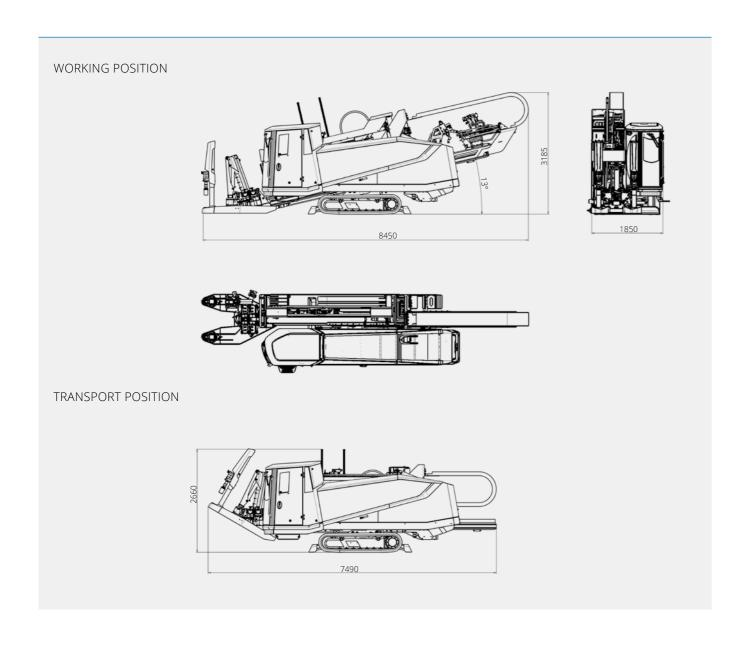
#### TECHNICAL DATA DRILL ROD TYPE EL D67

Thrust and pullback force         130         kN         29,225         lbf           Max. feed rate (without load)         70         m/min         230         ft/min           Max. storque EL D67         4,500         Nm         3,320         lbf t           Max. spindle speed EL D67         185         U/min         185         rpm           HP bentonite pump P62         190         I/min         50         gpm           Bentonite pressure P62 85         85         bar         1,233         psi           HP bentonite pump P72         320         I/min         85         gpm           Bentonite pressure P72         70         bar         1,015         psi           Rod magazine contents EL D67         168         m         551         ft           Number of rods         56         pcs         56         pcs           Effective rod length         3,000         mm         118         in           Nibo bore EL D67         100         mm         4,00         in           Min. bore radius EL D67         32         m         277 x 72.8 x 104.7         in           Length x Width x Height (working position)*2         8,080 x 1.850 x 3.185         mm         318.1 x 72.8 x 125		met	rical	imp	erial
Max. torque EL D67         4.500         Nm         3,320         lbf ft           Max. spindle speed EL D67         185         U/min         185         rpm           HP bentonite pump P62         190         I/min         50         gpm           Bentonite pressure P62 85         85         bar         1,233         psi           HP bentonite pump P72         320         I/min         85         gpm           Bentonite pressure P72         70         bar         1,015         psi           Rod magazine contents EL D67         168         m         551         ft           Number of rods         56         pcs         56         pcs           Effective rod length         3,000         mm         118         in           Pilot bore EL D67         100         mm         4,00         in           Min. bore radius EL D67         100         mm         277 x 72.8 x 104.7         in           Length x Width x Height (transport position)*2         7,040 x 1.850 x 2.660         mm         277 x 72.8 x 104.7         in           Max. weight*2         tbd         kg         tbd         lb           Engine manufacturer         Cummins         F3.8         F3.8         F3.	Thrust and pullback force	130	kN	29,225	lbf
Max. spindle speed EL D67         185         U/min         185         rpm           HP bentonite pump P62         190         I/min         50         gpm           Bentonite pressure P62 85         85         bar         1,233         psi           HP bentonite pump P72         320         I/min         85         gpm           Bentonite pressure P72         70         bar         1,015         psi           Rod magazine contents EL D67         168         m         551         ft           Number of rods         56         pcs         56         pcs           Effective rod length         3.000         mm         118         in           Pilot bore EL D67         100         mm         4.00         in           Min. bore radius EL D67         32         m         105         ft           Length x Width x Height (transport position)*2         7.040 x 1.850 x 2.660         mm         277 x 72.8 x 10.47         in           Length x Width x Height (working position)*2         8.080 x 1.850 x 3.185         mm         318.1 x 72.8 x 12.54         in           Max. weight *2         Cummins         Cummins         Cummins         Cummins         Cummins         F3.8         F3.8         F3.8	Max. feed rate (without load)	70	m/min	230	ft/min
HP bentonite pump P62       190       //min       50       gpm         Bentonite pressure P62 85       85       bar       1,233       psi         HP bentonite pump P72       320       //min       85       gpm         Bentonite pressure P72       70       bar       1,015       psi         Rod magazine contents EL D67       168       m       551       ft         Number of rods       56       pcs       56       pcs         Effective rod length       3.000       mm       118       in         Pilot bore EL D67       100       mm       4.00       in         Min. bore radius EL D67       32       m       105       ft         Length x Width x Height (transport position)*2       7.040 x 1.850 x 2.660       mm       277 x 72.8 x 104.7       in         Length x Width x Height (working position)*2       8.080 x 1.850 x 3.185       mm       318.1 x 72.8 x 125.4       in         Max. weight *2       tbd       kg       tbd       lbs         Engine manufacturer       Cummins       Cummins       Cummins         Emissions standard       Stage V       Stage V         Max. engine output       100       kW       136       hp	Max. torque EL D67	4.500	Nm	3,320	lbf ft
Bentonite pressure P62 85         85         bar         1,233         psi           HP bentonite pump P72         320         l/min         85         gpm           Bentonite pressure P72         70         bar         1,015         psi           Rod magazine contents EL D67         168         m         551         ft           Number of rods         56         pcs         56         pcs           Effective rod length         3,000         mm         118         in           Pilot bore EL D67         100         mm         4,00         in           Min. bore radius EL D67         32         m         105         ft           Length x Width x Height (transport position)*2         7,040 x 1.850 x 2.660         mm         277 x 72.8 x 104.7         in           Length x Width x Height (working position)*2         8,080 x 1.850 x 3.185         mm         318.1 x 72.8 x 125.4         in           Max. weight *2         tbd         kg         tbd         lbs           Engine manufacturer         Cummins         Cummins         Cummins           Emissions standard         Stage V         Stage V           Max. engine output         100         kW         136         hp	Max. spindle speed EL D67	185	U/min	185	rpm
HP bentonite pump P72         320 l/min         85 gpm           Bentonite pressure P72         70 bar         1,015 psi           Rod magazine contents EL D67         168 m         55 pcs           Number of rods         56 pcs         56 pcs           Effective rod length         3,000 mm         118 in           Pilot bore EL D67         100 mm         4,00 in           Min. bore radius EL D67         32 m         105 ft           Length x Width x Height (transport position)*2         7,040 x 1.850 x 2.660 mm         277 x 72.8 x 104.7 in           Length x Width x Height (working position)*2         8,080 x 1.850 x 3.185 mm         318.1 x 72.8 x 125.4 in           Max. weight *2         tbd kg         tbd lbs           Engine manufacturer         Cummins         Cummins           Engine type         F3.8         F3.8           Emissions standard         Stage V         Stage V           Max. engine output         100 kW         136 pp           Diesel tank capacity         13,4 l         35 gal           AdBlue tank capacity         18,9 l         5 gal           Fresh water tank capacity         120 l         32 gal           Inclination angle         0-30 °         0-30 °	HP bentonite pump P62	190	l/min	50	gpm
Bentonite pressure P72         70         bar         1,015         psi           Rod magazine contents EL D67         168         m         551         ft           Number of rods         56         pcs         56         pcs           Effective rod length         3,000         mm         118         in           Pilot bore EL D67         100         mm         4,00         in           Min. bore radius EL D67         32         m         105         ft           Length x Width x Height (transport position)*2         7,040 x 1.850 x 2.660         mm         277 x 72.8 x 104.7         in           Length x Width x Height (working position)*2         8,080 x 1.850 x 3.185         mm         318.1 x 72.8 x 125.4         in           Max. weight *2         tbd         kg         tbd         lbs           Engine manufacturer         Cummins         Cummins         Cummins           Engine type         F3.8         F3.8         F3.8           Emissions standard         Stage V         Stage V         Max.           Max. engine output         100         kW         136         hp           Diesel tank capacity         134         I         35         gal           Fresh	Bentonite pressure P62 85	85	bar	1,233	psi
Rod magazine contents EL D67         168 m         551 ft           Number of rods         56 pcs         56 pcs           Effective rod length         3.000 mm         118 in           Pilot bore EL D67         100 mm         4.00 in           Min. bore radius EL D67         32 m         105 ft           Length x Width x Height (transport position)*2         7.040 x 1.850 x 2.660 mm         277 x 72.8 x 104.7 in           Length x Width x Height (working position)*2         8.080 x 1.850 x 3.185 mm         318.1 x 72.8 x 125.4 in           Max. weight *2         tbd kg         tbd lbs           Engine manufacturer         Cummins         Cummins           Engine type         F3.8         F3.8           Emissions standard         Stage V         Stage V           Max. engine output         100 kW         136 hp           Diesel tank capacity         134 l         35 gal           AdBlue tank capacity         18,9 l         5 gal           Fresh water tank capacity         120 l         32 gal           Inclination angle         0-30 °         0-30 °	HP bentonite pump P72	320	l/min	85	gpm
Number of rods         56 pcs         56 pcs           Effective rod length         3.000 mm         118 in           Pilot bore EL D67         100 mm         4.00 in           Min. bore radius EL D67         32 m         105 ft           Length x Width x Height (transport position)*2         7.040 x 1.850 x 2.660 mm         277 x 72.8 x 104.7 in           Length x Width x Height (working position)*2         8.080 x 1.850 x 3.185 mm         318.1 x 72.8 x 125.4 in           Max. weight *2         tbd kg         tbd lbs           Engine manufacturer         Cummins         Cummins           Engine type         F3.8         F3.8           Emissions standard         Stage V         Stage V           Max. engine output         100 kW         136 hp           Diesel tank capacity         134 l         35 gal           AdBlue tank capacity         18,9 l         5 gal           Fresh water tank capacity         120 l         32 gal           Inclination angle         0-30 °         0-30 °	Bentonite pressure P72	70	bar	1,015	psi
Effective rod length       3.000 mm       118 in         Pilot bore EL D67       100 mm       4.00 in         Min. bore radius EL D67       32 m       105 ft         Length x Width x Height (transport position)*2       7.040 x 1.850 x 2.660 mm       277 x 72.8 x 104.7 in         Length x Width x Height (working position)*2       8.080 x 1.850 x 3.185 mm       318.1 x 72.8 x 125.4 in         Max. weight*2       tbd kg       tbd lbs         Engine manufacturer       Cummins       Cummins         Engine type       F3.8       F3.8         Emissions standard       Stage V       Stage V         Max. engine output       100 kW       136 hp         Diesel tank capacity       18,9 l       35 gal         AdBlue tank capacity       18,9 l       5 gal         Fresh water tank capacity       120 l       32 gal         Inclination angle       0-30 °       0-30 °	Rod magazine contents EL D67	168	m	551	ft
Pilot bore EL D67       100 mm       4.00 in         Min. bore radius EL D67       32 m       105 ft         Length x Width x Height (transport position)*2       7.040 x 1.850 x 2.660 mm       277 x 72.8 x 104.7 in         Length x Width x Height (working position)*2       8.080 x 1.850 x 3.185 mm       318.1 x 72.8 x 125.4 in         Max. weight *2       tbd kg       tbd lbs         Engine manufacturer       Cummins       Cummins         Engine type       F3.8       F3.8         Emissions standard       Stage V       Stage V         Max. engine output       100 kW       136 hp         Diesel tank capacity       134 l       35 gal         AdBlue tank capacity       18,9 l       5 gal         Fresh water tank capacity       120 l       32 gal         Inclination angle       0-30 °       0-30 °	Number of rods	56	pcs	56	pcs
Min. bore radius EL D67       32 m       105 ft         Length x Width x Height (transport position)*2       7.040 x 1.850 x 2.660 mm       277 x 72.8 x 104.7 in         Length x Width x Height (working position)*2       8.080 x 1.850 x 3.185 mm       318.1 x 72.8 x 125.4 in         Max. weight *2       tbd kg       tbd lbs         Engine manufacturer       Cummins       Cummins         Engine type       F3.8       F3.8         Emissions standard       Stage V       Stage V         Max. engine output       100 kW       136 hp         Diesel tank capacity       134 l       35 gal         AdBlue tank capacity       18,9 l       5 gal         Fresh water tank capacity       120 l       32 gal         Inclination angle       0-30 °       0-30 °	Effective rod length	3.000	mm	118	in
Length x Width x Height (transport position)*2       7.040 x 1.850 x 2.660 mm       277 x 72.8 x 104.7 in         Length x Width x Height (working position)*2       8.080 x 1.850 x 3.185 mm       318.1 x 72.8 x 125.4 in         Max. weight *2       tbd kg       tbd lbs         Engine manufacturer       Cummins       Cummins         Engine type       F3.8       F3.8         Emissions standard       Stage V       Stage V         Max. engine output       100 kW       136 hp         Diesel tank capacity       134 l       35 gal         AdBlue tank capacity       18,9 l       5 gal         Fresh water tank capacity       120 l       32 gal         Inclination angle       0-30 °       0-30 °	Pilot bore EL D67	100	mm	4.00	in
Length x Width x Height (working position)*28.080 x 1.850 x 3.185 mm318.1 x 72.8 x 125.4 inMax. weight *2tbd kgtbd lbsEngine manufacturerCumminsCumminsEngine typeF3.8F3.8Emissions standardStage VStage VMax. engine output100 kW136 hpDiesel tank capacity134 l35 galAdBlue tank capacity18,9 l5 galFresh water tank capacity120 l32 galInclination angle0-30 °0-30 °	Min. bore radius EL D67	32	m	105	ft
Max. weight*2tbd kgtbd lbsEngine manufacturerCumminsCumminsEngine typeF3.8F3.8Emissions standardStage VStage VMax. engine output100 kW136 hpDiesel tank capacity134 l35 galAdBlue tank capacity18,9 l5 galFresh water tank capacity120 l32 galInclination angle0-30 °0-30 °	Length x Width x Height (transport position)*2	7.040 x 1.850 x 2.660	mm	277 x 72.8 x 104.7	in
Engine manufacturerCumminsCumminsEngine typeF3.8F3.8Emissions standardStage VStage VMax. engine output100 kW136 hpDiesel tank capacity134 l35 galAdBlue tank capacity18,9 l5 galFresh water tank capacity120 l32 galInclination angle0-30 °0-30 °	Length x Width x Height (working position)*2	8.080 x 1.850 x 3.185	mm	318.1 x 72.8 x 125.4	in
Engine type F3.8 F3.8  Emissions standard Stage V Stage V  Max. engine output 100 kW 136 hp  Diesel tank capacity 134   35 gal  AdBlue tank capacity 18,9   5 gal  Fresh water tank capacity 120   32 gal  Inclination angle 0–30 ° 0–30 °	Max. weight *2	tbd	kg	tbd	lbs
Emissions standard  Stage V  Max. engine output  100 kW  136 hp  Diesel tank capacity  134 I  35 gal  AdBlue tank capacity  18,9 I  5 gal  Fresh water tank capacity  120 I  32 gal  Inclination angle	Engine manufacturer	Cummins		Cummins	
Max. engine output100 kW136 hpDiesel tank capacity134 l35 galAdBlue tank capacity18,9 l5 galFresh water tank capacity120 l32 galInclination angle0-30 °0-30 °	Engine type	F3.8		F3.8	
Diesel tank capacity  134   35 gal  AdBlue tank capacity  18,9   5 gal  Fresh water tank capacity  120   32 gal  Inclination angle  0-30 °  0-30 °	Emissions standard	Stage V		Stage V	
AdBlue tank capacity18,9 I5 galFresh water tank capacity120 I32 galInclination angle0-30 °0-30 °	Max. engine output	100	kW	136	hp
Fresh water tank capacity 120 I 32 gal Inclination angle 0–30 ° 0–30 °	Diesel tank capacity	134		35	gal
Inclination angle 0–30 ° 0–30 °	AdBlue tank capacity	18,9	1	5	gal
	Fresh water tank capacity	120	1	32	gal
Upsizing $\emptyset^* \le \text{Outer pipe } \emptyset^*$ 500/400 mm 20/16 in	Inclination angle	0-30	0	0-30	0
	Upsizing $\emptyset^* \leq \text{Outer pipe } \emptyset^*$	500/400	mm	20/16	in
Bore length* ≤ 300 m 984 ft	Bore length* ≤	300	m	984	ft

 $<sup>^{\</sup>star}$  depending on soil  $^{\star_1}$  Option  $^{\star_2}$  depending on configuration | Data subject to change



## GRUNDODRILL ACS130



#### **FEATURES**

- ACS ALL CONDITION SYSTEM for drilling in all geologies incl. solid rock/rock
- Cummins engine Tier 5, 115 kW
- Can optionally be used with EL-D80 twin-tube rods or EL D67 JET rods
- Variable torque and speed adjustment for maximum rotational performance and maximum productivity at any speed
- Fully automatic drilling operation incl. drill rod exchange and all other secondary activities
- Comfort operator's cabin\*¹ incl. Grammer comfort seat (with air suspension\*¹), central locking, electronic immobiliser, heating, air conditioning\*¹ or automatic climate control\*¹, radio, hands-free equipment, bottle cooler
- Powerful bentonite HD pumps on board full flow at maximum pressure for highest productivity
- Innovative and intuitive operating concept, radio remote control for remote-controlled drilling\*1
- Compatible with all digital solutions by TRACTO-TECHNIK
- Numerous other options available

#### TECHNICAL DATA

#### DRILL ROD TYPE EL D80 / EL D67

	met	rical	imp	erial
Thrust and pullback force	130	kN	29,225	lbf
Max. feed rate (without load)	70	m/min	230	ft/min
Max. torque EL D80 / EL D67	4.500	Nm	3,320	lbf ft
Max. torque EL D80 (inner rod)	1.200	Nm	885	lbf ft
Max. spindle speed EL D80 / EL D67	230	U/min	230	rpm
Max. spindle speed EL D80 (inner rod)	400	U/min	400	rpm
HP bentonite pump P62	190	l/min	50	gpm
Bentonite pressure P62 85	85	bar	1,233	psi
HP bentonite pump P72	320	l/min	85	gpm
Bentonite pressure P72	70	bar	1,015	psi
Rod magazine contents EL D80 / EL D67	120/168	m	394/551	ft
Number of rods	40/56	CS	40/56	pcs
Effective rod length	3.000	mm	118	in
Pilot bore Ø EL D80 / EL D67	140/100	mm	5.5/4	in
Min. bore radius EL D80 / EL D67	35/32	m	115/105	ft
Length x Width x Height (transport position)*	7.490 x 1.850 x 2.660	mm	295 x 72.8 x 104.7	in
Length x Width x Height (working position)*	8.450 x 1.850 x 3.185	mm	332.7 x 72.8 x 125.4	in
Max. weight*	11.869	kg	26,167	lbs
Engine manufacturer	Cummins		Cummins	
Engine type	F3.8		F3.8	
Emissions standard	Stage V		Stage V	
Max. engine output	115	kW	156	hp
Diesel tank capacity	134	1	35	gal
AdBlue tank capacity	18,9	1	5	gal
Fresh water tank capacity	120	1	32	gal
Inclination angle	0–30	0	0–30	0
Jet mode: Upsizing $\emptyset^* \le$ Outer pipe $\emptyset^* \le$	500/400	mm	20/16	in
Jet mode: Bore length* ≤	300	m	984	ft
Rock mode: Upsizing $\emptyset^* \le$ / Outer pipe $\emptyset^* \le$	355/250	mm	14/10	in
Rock mode: Bore length* ≤	200	m	656	ft
* depending on sail *1 Option *7 depending on configuration   Dat				

 $<sup>^{\</sup>star}$  depending on soil  $^{\star_1}$  Option  $^{\star_2}$  depending on configuration | Data subject to change



# WELL EQUIPPED IS HALF WAY THERE

## FULL SUPPLY

#### **ACCESSORIES**

Drilling tools, perfectly adapted to the drilling rig, guarantee optimal drilling progress through every type of soil. Robustness and durability of all parts are guaranteed.

#### STANDARD EQUIPMENT



Transmitter housing with bore head



Medium Soil Reamer



Cone Reamer



GRUNDOREAM

#### ROCK DRILLING EQUIPMENT



with roller chisel



Hard Soil Reamer



Hard Soil Rockreamer



Holeopener

#### MIXING UNITS

A first-class drilling fluid technique is an important component for successful drilling. In combination with the drilling rig and drilling tools, the TRACTO-TECHNIK drilling fluid technology provides a coherent package for efficient work – even in complex soils. Powerful mixing systems and pumps guarantee high drilling fluid volumes. Professional measuring units and drilling fluid additives are available to ensure a drilling fluid quality that is well adapted to the soil.

#### **TRANSPORT**

Learn more about this topic in our in-house training courses or ask us for additional information on mixing systems and truck platforms.







# SERVICES ALL AROUND TRENCHLESS TECHNOLOGY INTELLIGENT SOLUTIONS WITH ADDED VALUE

Before or after any purchase either in person or online - we are always at hand with help and advice for you. We can offer you comprehensive services and consultation that are specially tailored to the requirements in trenchless pipeline construction. Our services are as diverse as our range of products so you can concentrate fully on your business. www.TRACTO-TECHNIK.com/Services

#### **DIGITAL SOLUTIONS**

On our website, you will find important information about our company, our products and their use in digital form. You can view the contents that interest you quickly and easily via the user-friendly, clearly structured navigation. Links to our social media channels can also be found there. For ordering accessories and spare parts for our NODIG technology products there is our **eShop**. You can order merchandising items with the "mole label" there as well.

Our cloud-based solutions for the HDD drilling technology combine planning, execution, billing, documentation and service in one location. With the **Cockpit** you always have the very latest key machine data to review at any time of the day. With the **QuickPlanner3D** function, you can plan the shortest and safest bore path in next to no time. Our digital solutions make trenchless technology even more efficient and profitable, simply via PC, smartphone or tablet.

#### **FINANCING & WARRANTY**

We offer attractive financing solutions for new and used machines to our customers and sales partners through TRACTO-TECHNIK Finance GmbH. Be it financing, hire purchase, various types of leasing or insurance: we provide extensive expert advice in order to find the tailored solution for you. Discretion goes without saying.

#### **USED EQUIPMENT**

Your used equipment is in good hands with us. Be it our own or third-party products, be it with new purchase or not - you can rely completely on our full service. We assess the equipment on-site, advise you on purchase or trade-in and carry out the professional repair. With the "Certified Used Equipment" seal of approval, we achieve the best price for you via our use machine website with access to one of the world's largest construction machinery platforms.

#### **AFTER SALES**

Via our worldwide service network, even after your valued purchase we will be there to assist you. Alongside our head-quarters in Lennestadt, we have a total of six other TRACTO-TECHNIK customer centres in Germany as well as our worldwide sister companies and sales partners guarantee of fast supply of spare parts and immediate availability. Our competent service staff offer fast assistance to make sure that you do not lose any valuable in case of emergency - wherever you may be.

#### **TRAININGS**

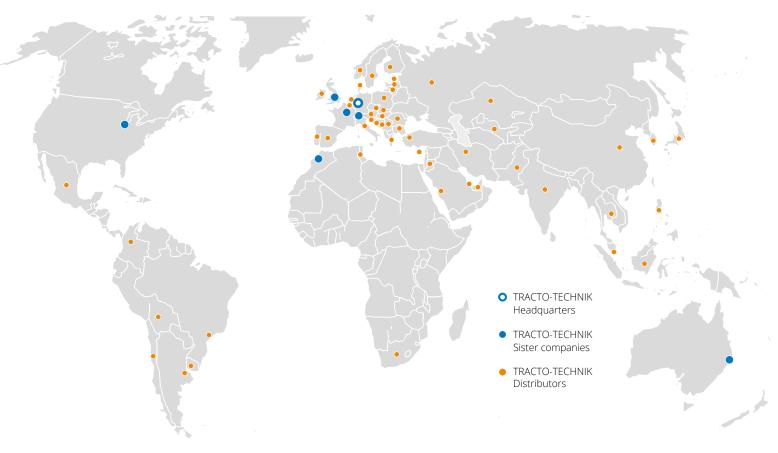
Qualified training in theory and practice are a central concern for us to enable users and partners to achieve the greatest possible success with our products. The broad course range does not only address users, machine operators and service technicians, but equally specialists and managers, planners and contractors who would like to learn more about the versatile applications of the various NODIG systems. Our tailor-made training are held at our company locations or individually at your premises by certified trainers. Content, upcoming dates and registration details are on our website.

#### **GEOSERVICE**

In Germany, our Geoservice provides far-reaching geological expertise to support your projects. We offer advice on planning and drilling, for example in the courses of planned bore paths or by submitting queries about building ground. Furthermore, we can write geological assessments, review construction documents to determine the potential for supplements and draw up corresponding statements.



# WORLDWIDE



Germany

### TRACTO-TECHNIK GmbH & Co. KG Headquarters

Paul-Schmidt-Straße 2 57368 Lennestadt Tel. +49 2723 808-0 Fax -180 info@TRACTO-TECHNIK.com www.TRACTO-TECHNIK.com

Switzerland

#### TRACTO-TECHNIK Schweiz AG

Ratihard 3 8253 Diessenhofen Tel +41 79 820 38 97 info@TRACTO-TECHNIK.ch www.TRACTO-TECHNIK.ch

JSA **TT TC** 

#### TT TECHNOLOGIES Inc.

2020 East New York Street Aurora, IL. 60502 Tel +1 630 851 8200 Fax +1 630 851 8299 info@TTTECHNOLOGIES.com www.TTTECHNOLOGIES.com United Kingdom

#### TRACTO-TECHNIK UK Ltd

10 Windsor Road Bedford MK 42 9SU Tel +44 1234 342566 Fax +44 1234 352184 info@TRACTO-TECHNIK.co.uk www.TRACTO-TECHNIK.co.uk

Australia

#### TRACTO-TECHNIK Australia Pty Ltd.

10 Aliciajay Circuit Luscombe, Qld 4207 Tel +61 7 3420 5455 info@TRACTO-TECHNIK.com.au www.TRACTO-TECHNIK.com.au France

#### TRACTO-TECHNIK France S.a.r.l.

1/3 Rue de la Prairie F-77700 Bailly Romainvilliers Tél +33 1 60 42 49 40 Fax +33 1 60 42 49 43 info@TRACTO-TECHNIK.fr www.TRACTO-TECHNIK.fr

Morocco

#### TRACTO-TECHNIK Afrique S.a.r.l.

Route de Tamesna 4022 Poste 2044, 12220 Tamesna Tel +212 5 37 40 13 63 / 64 Fax +212 5 37 40 13 65 info@TRACTO-TECHNIK.ma www.TRACTO-TECHNIK.ma Presented by your TRACTO-TECHNIK partner:

